# AN EMPIRICAL APPROXIMATION OF THE NATURAL RATE OF INTEREST AND POTENTIAL GROWTH

Marta Manrique José Manuel Marqués

Documentos de Trabajo nº 0416

BANCO DE **ESPAÑA** 

2004



AN EMPIRICAL APPROXIMATION OF THE NATURAL RATE OF INTEREST AND POTENTIAL GROWTH

## AN EMPIRICAL APPROXIMATION OF THE NATURAL RATE OF INTEREST AND POTENTIAL GROWTH

Marta Manrique

José Manuel Marqués (\*)

BANCO DE ESPAÑA

<sup>(\*)</sup> Monetary and Financial Studies Department. E-mail: mmanrique@bde.es y manuel-m@bde.es.We are grateful for comments received from Gabriel Pérez-Quiros, Paco Alonso, Juan Ayuso, Roberto Blanco, Juan Peñalosa, Fernando Restoy, Julio Segura and an anonymous referee, and the participants in the Seminar at the Bank of Spain. The opinions and analyses in the paper are the responsibility of the authors and, therefore, do not necessarily coincide with those of the Banco de España or the Eurosystem.

The Working Paper Series seeks to disseminate original research in economics and finance. All papers have been anonymously refereed. By publishing these papers, the Banco de España aims to contribute to economic analysis and, in particular, to knowledge of the Spanish economy and its international environment.

The opinions and analyses in the Working Paper Series are the responsibility of the authors and, therefore, do not necessarily coincide with those of the Banco de España or the Eurosystem.

The Banco de España disseminates its main reports and most of its publications via the INTERNET at the following website: http://www.bde.es

Reproduction for educational and non-commercial purposes is permitted provided that the source is acknowledged.

© BANCO DE ESPAÑA, Madrid, 2004

ISSN: 0213-2710 (print) ISSN: 1579-8666 (on line) Depósito legal: M-42634-2004 Imprenta del Banco de España "There is a certain rate of interest on loans which is neutral in respect to commodity prices, and tends neither to raise nor to lower them". Wicksell (1898, p102).

"So long as prices remain unaltered the [central] banks' rate of interest is to remain unaltered. If prices rise, the rate of interest is to be raised; and if prices fall, the rate of interest is to be lowered; and the rate of interest is henceforth to be maintained at its new level until a further movement of prices calls for a change in one direction or the other". Wicksell (1898, p189).

#### **Abstract**

The aim of this paper is to isolate the long run movements on equilibrium interest rate (or natural rate of interest) and potential growth. This estimations has been compute for US and Germany using a methodology developed by Laubach and Williams that is based on a Kalman Filter estimation of this two unobserved variables in a reduce structural model. The results match properly with the generally accepted periods of recessions and points to a reduced variation of the natural rate of interest, the potential growth and the business cycle during the last decade. This lower variation question the effects on the policy design from recent events like the "new economy". Moreover, we find that recently the natural rate of interest had rose in US and exhibits a moderate deceleration on Germany, that seems compatible with the different effect of new technologies for both economies. Moreover, the paper reached some aspects of the current monetary policy stance in both countries.

#### Introduction

The introductory quote to this paper defines the equilibrium interest rate, also known as the natural rate of interest, as the rate consistent with an economy being in intertemporal equilibrium or, in monetary terms, as that compatible with a constant inflation rate and with output at its potential level. However, the natural rate of interest is not directly observable and depends on factors, such as the potential growth of the economy and the individual intertemporal discount factor, whose measurement is not obvious. Nevertheless, estimating the natural rate of interest and its possible variations over time is important in the conduct of monetary policy, since this concept can, if properly approached, provide a yardstick for assessing the expansionary or restrictive tendency of real interest rates at any given time. In fact, transformations in financial markets have reduced the importance of monetary aggregates as useful intermediate targets for interpreting how the decisions of monetary authorities are related to price stability and economic growth targets. Against this background, direct comparison of the interest rate set by the central bank with the natural rate of interest has taken on greater importance in assessing the monetary policy stance. A case in point here is the success of monetary policy rules as an analytical instrument for a posteriori interpretation of central bank decisions.

Obviously, although these measurements seem to reflect fairly well the interest rate behaviour in various developed countries, a central bank's decision-making process involves more factors than those included in the measurements. However, various authors have pointed out that the misalignment in certain periods of time of the observed interest rates with those that would result from monetary policy rules may be related to the uncertainty faced by the authorities in approximating certain variables included in those rules1. This debate, which has traditionally centred on the measurement of potential output, has spread recently to the assessment of errors that may result from not taking into account the fluctuations in the natural rate of interest. Notable in this respect are the studies by Laubach and Williams (2003) (hereafter "LW") and by Orphanides and Williams (2002), which illustrate the costs of mismeasuring equilibrium real interest rates.

Against this background, this study uses methodology developed by LW based on the Kalman filter to estimate the natural rate and potential growth for the United States and Germany. The behaviour of these variables in the two areas is compared and the degree of variability shown by them is analysed. These two countries were chosen because of their importance in the global economy. Also, the stability of their economic policies and the stable behaviour of their main macroeconomic variables make the process of estimation less complex than for other countries.

This paper is structured as follows: Section 2 defines, from a theoretical standpoint, the concept of natural rate of interest that it is intended to identify; Section 3 discusses the estimation procedure used and presents the results; and Section 4 sets forth the main conclusions drawn from this work.

<sup>1.</sup> Notable in this respect are the papers by Orphanides (2003), Judd and Rudesbuch (1999) and Clarida et al. (2000) discussing the possible monetary policy implications of the uncertainty faced when approximating unobservable variables such as potential output.

#### Natural rate of interest: definition

The equilibrium interest rate or natural rate of interest<sup>2</sup> is a classical concept in economic literature introduced by Wicksell more than a century ago. However, the pre-eminent role of short-term interest rates in the implementation of monetary policy by various central banks and the increasing dissemination of Taylor rules among analysts<sup>3</sup> -whose implementation required to compute an equilibrium interest rate- among analysts have contributed to the resurgence of interest in this variable in both the theoretical and the empirical fields.

To understand the role played by the natural rate of interest in recent academic debate, it is useful to start by establishing a general definition of what is understood by it. The natural rate of interest is interpreted as "the interest rate consistent with output converging to potential, where potential is the level of output consistent with stable inflation" (Bomfim 1997). This definition is similar to that of other authors such as Woodford (2003) and Blinder (1998), and is a concept that is somewhat analogous to the natural rate of unemployment (Friedman 1968). The natural rate of interest is equal to the return on capital that would be expected if there was no friction in the economy, which should also be the interest rate set by monetary policy in the absence of rigidities.

This general definition of the natural rate of interest thus coincides with the ideas introduced by Wicksell and can be found in a wide range of recent economic models. Specifically, the only features required for models to coincide with this neo-Wicksellian interpretation of monetary policy are as follows:

- The behaviour of prices or of inflation can be expressed as a function of the difference between the interest rates set by monetary policy and the natural rate of interest.
- The natural rate of interest depends on real fundamentals (marginal productivity of capital, intertemporal elasticity of substitution in consumption and population growth, among others).
- The behaviour of monetary policy can be summarised through an operating rule.

While the last two conditions are explicitly included in most economic models, the first condition, which deals with the relationship of price behaviour to the difference between the interest rate and the natural rate, is not so obvious. However, as shown by Woodford (2003), it is easy to verify that this relation is implicitly included in most models.

Nevertheless, when estimating the equilibrium interest rate, certain details of how this concept is interpreted may vary depending on the formulation chosen in the model. Thus, if the framework in which the natural rate is estimated focus on fluctuations around a constant mean level (known as high frequency movements) we obtained the response of natural interest rate to temporary shocks. This movement, by construction shows an important cyclical component. If, on the contrary, the natural rate is identified under a scenario that considers both the movements around a mean and the possible changes in this mean level, this generates a natural rate that includes mainly low-frequency movements and will not have an important cyclical nature.

Estimates can thus be found in the literature that remove low frequency movements by using detrended series, such as those made by Rotemberg and Woodford (1997), Neiss and Nelson (2001), Giammmarioli and Valla (2003) and Andrés et al. (2003), which usually avoid low-frequency movements and use trendless series. In these studies the natural rate of interest has a markedly cyclical profile and provides some indication of a monetary policy

<sup>2.</sup> These two terms are used indistinctly in this paper

<sup>3.</sup> See J.B. Taylor (1993)

stance statistically related with the business cycle<sup>4</sup>. This kind of approach is usually based on structural models and therefore, as shown by Levin, Wieland and Williams (2001), yields results that depend strongly on the assumptions used in the models.

The estimates aimed at identifying a natural rate more closely related to trend changes, such as those proposed by LW, provide a metric for monetary policy that is less dependent on cyclical shocks. However, the structural nature of these variables is not directly linked to any observable phenomenon, which means that these estimates usually suffer from accuracy and robustness problems.

The aim of this work is precisely to identify not only temporary fluctuations on natural interest rate but also more permanent changes. To do this, the estimation procedure used has to have certain properties. First, it has to allow the estimates of the natural rate of interest to vary with time. This characteristic, which is obvious from the theoretical angle, can be appreciated in any description of real interest rates for sufficiently long periods of time. For example, Manrique and Marqués (2002) discuss how the historical averages of real rates for different time periods have changed significantly.

Next, the results have to be robust to different specifications of the model implicit in the estimate and take into account not only temporary fluctuations but also more permanent changes. In fact, given the structural nature of this concept it seems natural that these low frequency movements prevail. For this reason the approach based on general dynamic equilibrium models such as in Rotemberg and Woodford (1997) and Neiss and Nelson (2003) is not used, since in this framework the estimates can be highly sensitive to the parameters calibrated in them and in general in this models is imposed a constant mean for natural interest rate.

In addition, as noted in the preceding section, the natural rate of interest has to be directly related to real factors and should reflect shifts in the economic production structure. Therefore, it is unsuitable here to follow the approach of Siklos (2001), who used an ARIMA model in which the variance of the real interest rate follows a GARCH process, or that of Crespo-Cuaresma et al. (2003), which describes a multivariate technique for unobservable components in which only the statistical properties of the series are used. Similarly, estimates based on forward rates obtained in the interest rate term structure, such as those of Bomfin (2001) and of Kozicki and Tinsley (2001), generate low-frequency estimates which, however, are not necessarily related to structural characteristics of the economy and in which, furthermore, it is complicated to incorporate time variation into the risk premium.

In this respect the methodology developed by LW provides a more suitable framework to provide an estimate of the natural rate of interest useful for the monetary policy analysis. In fact, this methodology overcome the model dependency of the dynamic general equilibrium models and offers a natural rate of interest evolution compatible with production structural changes. These authors developed a reduced-form structural model in which the natural rate of interest is explained by the potential growth of the economy. Both factors are considered to be unobserved and they are estimated, in the framework of the model described in the following section, using Kalman filter methodology, which allows changes in state variables. This structure allows estimates able to identify a long-term movement in equilibrium real interest rates linked to real characteristics of the economy. Moreover, the reduced-form specification of the model avoids the high sensitivity of results to slight changes that is seen in more highly structured models.

<sup>4.</sup> In certain cases, such as in Neiss and Nelson (2001), the difference between this natural rate and the real interest rate extracted from the market prices of indexed bonds is used as an indicator of the degree of monetary restrictiveness and for prediction purposes.

#### Estimation of a time-varying natural rate of interest

#### 3.1 Specification of the Model

The model is based on the system of equations of LW (2003), although in certain robustness exercises slight changes have been made to it when measuring real interest rates. These authors use the Kalman filter to jointly estimate the natural rate of interest, potential output and potential output growth rate. To do this, they propose a system of equations that jointly characterises the behaviour of inflation and of the output gap. Although this multi-equation specification entails a larger number of parameters to be estimated, it provides a more appropriate framework for estimating the medium-term movements of the natural rate of interest, since it avoids the bias introduced into single-equation methods when there are prolonged inflationary or disinflationary processes<sup>5</sup>. The reduced form of the model thus consists of the following equations:

$$\tilde{\mathbf{y}}_{t} = A_{y} (L) \tilde{\mathbf{y}}_{t-1} + A_{r} (L) (r_{t-1} - r^{*}_{t-1}) + \epsilon_{1t}$$
 (1)

$$\pi_{t} = B_{\pi} (L) \pi_{t-1} + B_{y} (L) \tilde{y}_{t-1} + B_{x}(L) x_{t} + \varepsilon_{2t}$$
(2)

$$r^*_t = C g_t + Z_t \tag{3}$$

$$Z_{t} = D_{z} (L) Z_{t-1} + \varepsilon_{3t}$$

$$\tag{4}$$

$$y^*_{t} = y^*_{t-1} + g_{t-1} + \varepsilon_{4t}$$
 (5)

$$g_t = g_{t-1} + \varepsilon_{5t} \tag{6}$$

Equation (1) explains the output gap, defined as the percentage deviation of real GDP from potential GDP ( $\tilde{y}_t = y_t - y^*_t$ ), as a function of its own lags, the lags in the differential between the short-term real interest rate ( $\mathbf{r}_{t-1}$ ) and the natural rate of interest ( $\mathbf{r}_{t-1}$ ) and a uncorrelated error term  $\epsilon$  1t  $^6$ . In this equation, the output gap lag structure and the error term are intended to reflect short-term dynamics and temporary shocks, while structural shifts in this relationship between the output gap and the real interest rate are reflected in variations in the natural rate r\*. Finally, the inclusion in this equation of the difference between the real and natural rates of interest means that the estimate of the latter has to be compatible with the real interest rate that would be obtained in a stationary state if the output gap were closed.

Equation (2) represents the inflation dynamic ( $\pi_t$ ). Against a background of price rigidity, it is a function of its own lags, lagged output gap and an exogenous term (xt) that reflects relative energy prices. In short, equations (1) and (2) are the measurement equations of the model in state space.

Equation (3) indicates that the natural rate of interest (r\*t) depends only on real factors, specifically the trend growth in the economy  $(g_t)$  and a series of random factors (associated, for example, with changes in financial deregulation or with changes in the rate of intertemporal substitution of households<sup>7</sup>), which are denoted by the variable  $\mathbf{z}_t$ , which in turn follows a stochastic process determined by equation (4).

Finally, equation (5) refers to potential output. It is assumed to follow a random walk and time variation is permitted in its growth rate, which in turn behaves according to a random walk model [equation (6)]. The model allows temporary shocks to both the level of

<sup>5.</sup> The simplest example of univariate approximation consists of applying the Hodrick Prescott filter to the observed real interest rate series with a suitable lambda which generates a medium-term variation. In this case it is implicitly assumed that the inflation rate is stationary, so the resulting natural rate increases in periods in which inflation shows a downward trend.

<sup>6.</sup> This specification is similar to that used by Rudesbuch and Syensson (1999), except that they assumed constant behaviour for r\*

<sup>7.</sup> A summary of the additional factors that can affect the natural rate of interest can be found in N. Biorkstend and O. Karagedikli (2003).

potential output and to its growth rate through inclusion of the error terms  $\epsilon_{4t}$  and  $\epsilon_{5t}$ . Hence equations (3)-(6) are the transition equations of the state-space model.

In short, the system of equations (1)- (6) proposed by LW is fairly similar to that used by other authors to decompose GDP into its trend-cycle components [see Watson (1986), Clark (1987) and Kuttner (1994)], with the novelty that it includes the interest rate, thus enabling the natural rate of interest to be estimated. Recently Larsen and McKeown (2003) have used a model similar to that of LW for the UK without imposing the relationship between the natural rate of interest and potential growth. This, given the large number of parameters to be estimated, causes considerable difficulties in arriving at satisfactory results.

To specify the lags built into the model, in the case of the United States the restrictions included in LW were taken as the initial reference. Thus the output gap and inflation equations have a fairly broad lag structure that includes two lags for the output gap polynomial  $-A_V(L)$ , consistent with the characterisation of the output gap as an AR(2) in the foregoing trend-cycle analyses. A structure of two lags is defined for the real interest rate gap -A<sub>1</sub>(L)- with the restriction that the coefficients have to be equal (this assumption is not rejected by the data in any of the exercises carried out). In the inflation equation (2), eight inflation lags are included and the restriction that the coefficients sum to unity is imposed. Further, for reasons of parsimony, an additional restriction requires the coefficients of lags two and four to be equal, and likewise for those of lags five to eight. A single lag is added for the output gap regresor in this equation, and the same for the energy relative price regresor. Finally, different autoregressive structures were tested with the interest rate term zt, since the specification thereof can significantly influence the estimate of the natural interest rate.

Owing to the lack of references in the literature, the structure chosen for Germany is similar to that imposed for the US, although a more reduced lag structure was specified in order to reduce the number of parameters to estimate. In particular, a single inflation lag seems sufficient in the inflation equation, whereas two lags are included in both the output gap and the interest rate gap. This specification seems to be sufficient to characterise the cyclical episodes in Germany on the basis of the proposed model. Finally, various assumptions were made about the movement of the component  $z_t$ .

#### 3.2 Data

Quarterly data from various sources for a sample period running from 1962 Q2 to 2001 Q4 were used. For the variable  $y_t$ , log GDP at constant prices and seasonally adjusted was obtained from Eurostat. The nominal interest rate was proxied by the three-month interbank rate (unlike LW, who used the intervention rate). The reason is that, although this interest rate is closely linked to the monetary policy rate, its greater variability makes for readier estimation.

The inflation measure used was the year-on-year growth rate of GDP excluding unprocessed food and energy, on information from OECD databases. The ex-post real interest rate is the difference between the nominal interest rate and the rate of inflation as measured by the general CPI<sup>8</sup>. The price of energy relative to that of other goods was measured by means of the producer price index for oil and oil products.

#### 3.3 Estimation methodology

As in LW, the estimate was made by the maximum likelihood method using Kalman filter methodology. However, the variance of the potential growth and of the natural rate is presumably a good deal less than that of the data used to make the estimate. This means

<sup>8.</sup> There is some inconsistency because the general CPI is used to calculate the ex-post real rates and a "restricted" CPI is used to proxy inflation. This specification has been maintained so that the results are comparable with those reported in the literature and for reasons of efficiency in estimation due to the higher variability of the general CPI. However, Section 4.1 poses an ex-ante specification free from this inconsistency and it is found that the effect is minimal for the main characteristics of the natural rate of interest, however in Germany the results exhibits a higher degree of volatility.

that the maximum likelihood estimates of these variances are biased towards zero9. Therefore the estimate is made in two stages. In the first, the median-unbiased estimator proposed by Stock and Watson (1998) is used to estimate the relation between the standard deviations of the trend growth  $(\sigma_5)$  and of the potential output  $(\sigma_4)$  and that between the standard deviations of the term  $z_t$  ( $\sigma_3$ ) and of the output gap ( $\sigma_1$ ) by means of the terms denoted  $\lambda_0$ 

$$\lambda_g = \frac{\sigma_5}{\sigma_A} \tag{7}$$

$$\lambda_z = \frac{\sigma_3}{\sigma_1} \frac{a_r}{\sqrt{2}} \tag{8}$$

In the second stage these ratios are imposed in the estimation of the remaining model parameters by maximum likelihood.

To estimate  $\lambda_g$ , potential output must previously be estimated. This is done by the method of Kuttner (1994), which consists of applying the Kalman procedure to a model in which the trend growth rate of the economy -gt- is constant and the output gap does not depend on the interest rate gap. Based on this potential output estimation exercise, the exponential Wald statistic of Andrews and Ploberger (1994) is calculated for a structural break at an unknown time in the growth of potential output. Then the Stock and Watson estimator is used to convert this statistic into an estimate of  $\lambda_{\text{q}}$ .

Next the term  $\lambda_z$  is estimated under the initial model, but assuming that  $z_t$  is constant. Also, to estimate  $\lambda_z$ , the value of  $\sigma_5$  is set to that obtained in the previous step. 10 Once the value of  $\lambda_{\text{g}}$  and  $\lambda_{\text{z}}$  have been estimated, restrictions (7) and (8) are imposed in the estimation of (1)-(6). These restrictions on variances play a fundamental role in the estimation process, which is why in the annex 1 we include a robustness exercises that include some sensitivity analysis for this variances exercises in this respect based on the values obtained. The model was estimate by the Kalman filter methodology. On this respect, in annex 2 it could be found some details of the estimation process.

#### 3.4 Results

In the US, the result of the exponential Wald test, which tests for a structural change in the first difference of potential output, shows little variability over time. In fact, it reaches a value of 2.26, which is larger than the critical value of 1.55 at the 10% significance level. Moreover, using the unbiased Stock and Watson estimator, the weak evidence of change in the potential growth rate of the economy manifests itself in an estimate of the parameter  $\lambda_0$ of 0.049. In the case of Germany, the exponential Wald test yields a value of 4.70 significant at the 1% level, which results in an estimate of  $\lambda_g$  of 0.19.

The value given by the exponential Wald test for a structural change in the constant of the natural rate is 1.27 for the US and the unbiased estimator of  $\lambda_z$  is 0.03. In the case of Germany, the exponential Wald test yields a value of 0.71, with  $\lambda_2$  estimated at 0.02.

Table 1 shows estimates of the other parameters under different specifications of the zt process. It can be seen that, for the United States, the parameters are fairly robust to the two specifications of zt. The parameters for Germany also seem to be fairly stable to the various specifications, except for the autoregressive components of the output gap. There is a strong relation between the natural rate and potential growth (parameter c) in both the United States and in Germany. This result has already been reported by LW for the United

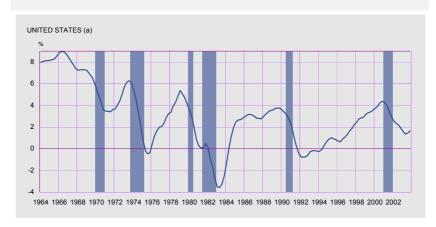
<sup>9.</sup> This problem, known as "pile-up", is discussed by Stock (1994). It arises in non-stationary processes with little relative variability.

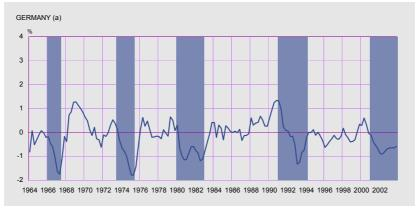
<sup>10.</sup> This restriction should be imposed only when z<sub>t</sub> is non-stationary. However, in cases when it is not, the restriction appreciably improves the estimation results.

States and, potential growth and the natural rate of interest.given the low level of component  $z_{t}$ , points to a clear relation between average.

ESTIMATION RESULTS				TAE	BLE 1	
	UNITED	STATES	GER	GERMANY		
	$Zt \sim AR(1)$ λg = 0.049 λz = 0.03		$Zt \sim AR(1)$ $\lambda g = 0.19$ $\lambda z = 0.02$			
Σay	0.999	0.999	0.510	0.270		
ar	-2.299	-2.299	-2.320	-2.320		
c	0.846	0.846	0.610	0.610		
Log F.V.	368.397	368.360	258.130	258.600		

Chart 1 shows output gap for both countries. It can be observed how the recessions in both economies are set out fairly accurately and how the estimated fluctuation in the output gap seems to be reasonable enough.



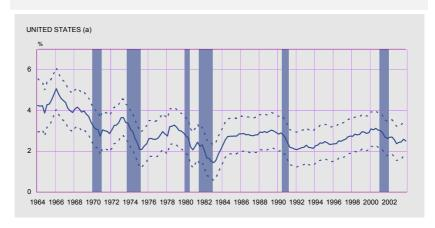


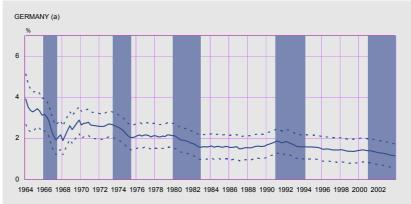
SOURCE: Author's calculations.

a. US recessions estimated by the National Bureau of Economic Research (NBER) and german recessions estimated by the Economic Cycle Research Institute (ECRI) are shaded.

Chart 2 shows the natural rate of interest for both countries. This variable exhibits a reasonable stability but ha has a somewhat cyclical nature, especially in recession periods. This characteristic has been discussed in many empirical papers and in particular, Kim and Murray (2002) point out how, in the US recessions, temporary or cyclical factors explain between 77% and 96% of the sample variance of output, the rest being due to more structural movements, which may therefore affect the natural rate of interest.

As can be seen in Chart 2, the levels of the natural rate were very different in the two series during the sample considered, although, as noted, there are certain common patterns. In particular, the natural rate of interest seems to be lower than the historical average in both countries, and in the last decade it seems to be more stable. However, the natural rate of interest is more volatile in the United States, an observation that is consistent with the greater variability of potential growth in this area.





SOURCE: Author's calculations.

a. US recessions estimated by the National Bureau of Economic Research (NBER) and german recessions estimated by the Economic Cycle Research Institute (ECRI) are shaded. The dotted lines define the confidence interval as 1 estándar

To make these patterns more clearly visible, Table 2 depicts the mean and standard deviation of the natural rate of interest and of potential growth, along with the standard deviation of the output gap in different decades<sup>11</sup>. As regards the business cycle, a reduction in volatility is seen in the last part of the sample, a phenomenon that various papers been reported in the US economy [see MacConnell and Pérez-Quirós (2000)] and that Stock and Watson (2003) have found recently in the cycles of various countries, including Germany. This reduction in volatility has reached almost the 60% on Germany (the standard deviation of the output gap fell from 1.02 between 1964 and 1980 to 0.41 between 1980 and 2003) and the 46% on US (from 2.62 to 1.41 for the same periods), in line with the results of Stock and Watson (2003).

As regards the level of the standard deviation of the output gap, the results for the United States are very similar to those found in the literature [see, for example, LW or Stock and Watson (2003)]. The estimated volatility of the German output gap is clearly lower than that of the US output gap, reflecting the more volatile nature of the US economy. In this respect, Larsen and Mckeown (2003), using a similar methodology, also found the UK cycle to have an appreciably lower volatility than that of the US.

The natural rate of interest in both countries has declined in both level and volatility. The differential between the natural rates of interest of the two areas has, on average,

<sup>11.</sup> The sample selection for these decades has been adjusted in order to include each of the NBER recessions for US in the same subsample in order to avoid that sharp changes in the potential output or the natural rates of interest during the recession period affected the sample mean.

increased from 90 basis points between 1964 and 1980 to 120 basis points in the 1990s. This result seems consistent with recent estimates for the euro area [see, among others, Cuaresma et al. (2003)] and with the results of LW for the United States. Moreover, this performance of the differential between the two areas seems compatible with the divergent behaviour of productivity -probably related to the different uses of new technologies- and population growth in the two countries. Moreover, the natural rate of interest during the last part of the sample indicate an important degree of easy from monetary policy stance on United States and a moderate ease on Germany.

TURAL RATE OF INTE	TA				
	NATUF	NATURAL RATE POTENCIAL GROV		AL GROWTH	OUTPUT GAP
	Average leve	Volatility (a)	Average leve	Volatility (a)	Volatility (a)
UNITED STATES					
1964-2003	2.9	0.7	3.4	0.8	2.8
1964-1981	3.3	0.7	4.0	0.8	2.6
1982-1992	2.5	0.5	2.9	0.5	2.2
1993-2003	2.6	0.3	3.1	0.3	1.4
GERMANY					
1964-2003	1.9	0.5	3.2	0.9	0.8
1964-1981	2.4	0.4	4.0	0.7	1.0
1982-1992	1.7	0.1	2.7	0.3	0.6
1993-2003	1.4	0.1	2.4	0.2	0.4

SOURCE: Author's calculations.

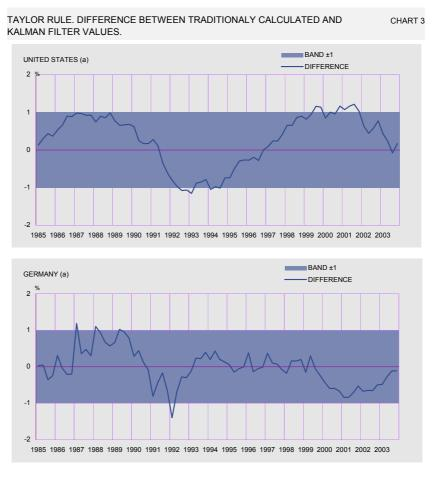
a. Sample standard deviation.

In this country the estimates for the natural rate of interest on the recent past seems significantly lower than the results obtained for the euro area aggregate in other papers. In particular, Giammaroli and Valla (2003) estimate a dynamic general equilibrium for the euro area and find that the natural interest rate fluctuates between 3% and 3.7% during last decade. In the same vein but using an unobserved component approach, Crespo, Cuaresma and Ritzberger-Gruenwald (2003) obtained that natural interest rate for the euro area would result close to the 2% at the end of the 90,s. This spread between the real equilibrium interest rate for Germany and for the euro area could create some restrictiveness of the euro area monetary policy for this country. However, this bias could be partially offset if the equilibrium inflation rate for Germany will be lower than the average since this creates less tolerance for the inflation than in other countries<sup>12</sup>.

Moreover, the lower variability of the "latent" variables (potential growth and natural rate of interest) in both countries seems to indicate that changes in these variables represent less uncertainty for the design of economic policy objectives than in previous periods. Specifically, in the case of monetary policy, Chart 2 plots the amount by which the interest rate that would result from applying a Taylor rule with the natural rate and output gap estimated in this study differs from that obtained by the traditional approach of assuming the equilibrium real interest rate to be constant and calculating the business cycle by the Hodrick-Prescott filter. As can be seen in the chart, in the last two decades the deviation between the two interest rates is barely one percentage point in absolute terms. This discrepancy, taking into account the error margin in estimating the two variables, does not

<sup>12.</sup> In terms of the Taylor rule this would imply that the constant is inferior in the rule for Germany but, for the same level of inflation creates a higher response in Germany since the equilibrium inflation rate is reduced.

seem high. In the United States, the deviations between the two series exhibit certain inertia because of the greater amplitude of the business cycle in our estimate with respect to that obtained using a Hodrick-Prescott filter. By contrast, in Germany the differential is fairly erratic because the amplitude of the business cycle is very similar. In both countries the natural rate shows low variability in this period and this largely explains the results in Chart 3. In this respect, most of the differences reflected on the chart is due to the method used to estimate the amplitude of the business cycle.



SOURCE: Author's calculations

a. The traditional values consist of an output gap calculated using the Hodrick-Precott filter and a constant equilibrium interest rate

#### 3.5 Cyclical component of the real rate

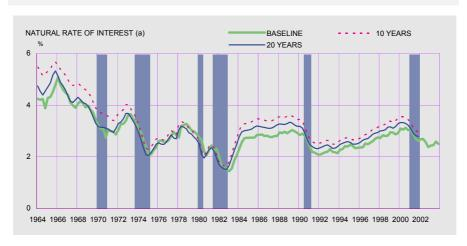
As discussed in Section 2, the methodology used should identify low-frequency movements in the natural rate of interest. To ascertain whether this is certain or whether, rather, the possible mistaken identification of the cyclical component has affected the estimates of growth potential and the natural rate of interest in such a way that they incorporate more cyclical elements, the estimation exercise has been replicated, but using series for output in which a cyclical component has been previously extracted. The exercise seeks to identify the extent to which the estimation of the natural rate of interest and growth potential is sensitive to the way in which this dynamic is obtained.

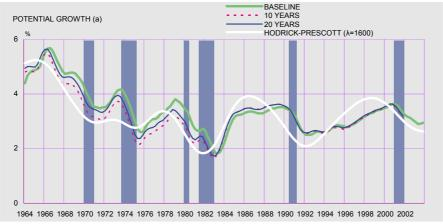
The exercise conducted consisted of the following stages. Firstly, the series of seasonal components and outliers was adjusted using the automatic identification function of the SEATS-TRAMO program. Thereafter, with the trend-cycle series identified in the first stage, the cyclical component was extracted, having been identified as the residual of an IMA (2,2) process where the parameters are obtained on the basis of the size of the cycle it is intended to estimate using the Kaiser-Maravall algorithm (2001). This process was followed for all series and has been calculated for cycles of 10 and 20 years.

Charts 4 and 5 offer the results for the United States and Germany, respectively, comparing them with those obtained previously. Moreover, the growth potential estimate is presented using the Hodrick-Prescott filter in the habitual fashion. The charts show how the results are very similar, although in some periods minor differences arise. In the case of the United States, these differences only appear slightly to affect the level of the natural rate in certain periods of time, while a somewhat less stable behaviour of the natural rate of interest is obtained in the case of Germany. In sum, this exercise suggests that the estimation of both components appears to be independent of the way in which the business cycle is characterised. In any event, the main regularities discussed for the natural rate and growth potential (reduction in the level and in volatility during the second half of the sample), are not affected in the case of extracting the cyclical component from output by means of a prior filter.

#### UNITED STATES, ESTIMATES OF NATURAL RATE AND OF OUTPUT GAP. SENSITIVITY TO DIFFERENT TREND AMPLITUDES

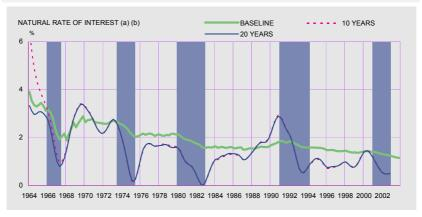
CHART 4

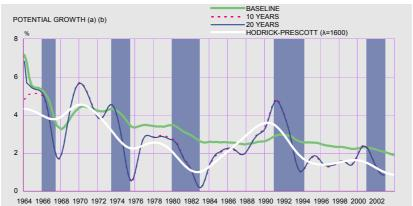




SOURCE: Author's calculations.

a. Recessions estimated by the National Bureau of Economic Research (NBER) are shaded.





SOURCE: Author's calculations.

- a. The baseline estimate is AR(2),  $\lambda z$  = 0.19 and  $\lambda g$  = 0.02. b. German recessions estimated by the Economic Cycle Research Institute (ECRI) are shaded.

#### Conclusions

This paper presents the estimates of the natural rate of interest and the output gap for the United States and Germany via the methodology developed by LW. Output gap values consistent with the periods of recession and expansion established for these countries are obtained and it may be concluded, with the necessary caveats inherent in these types of estimates, that the natural rate of interest and the output gap in both countries have shown volatility over the past decade below their historical mean. The greater stability of these variables allows the possible impact on the design of economic policies of recent phenomena such as the technology revolution or the "new economy" to be relativised, in the sense that recent changes in growth potential and the natural rate of interest do not appear to have come about in the immediate past more sharply than in previous periods.

Moreover, the positive differential of the US natural rate over that of Germany is found to have increased recently. That would appear to be consistent with the information available on the growth potential differential between both areas as a likely consequence of the different incorporation of new technologies in both economies.

Finally, these results could be use for the assessment of monetary policy stance in these areas. This exercise should be considered with some concern since the level for the natural rate of interest was obtained with some uncertainty and was specially affected by the estimation assumptions. Taking into account those caveats, the results points to some slackness for monetary conditions at the end of the sample. In fact, the natural rate of interest for US was situated on 2003 between 1.6% and 2.3% compared with the -0.6% of ex-post US real rate of interest. However in Germany natural rate of interest fluctuates around 0.5% and 1.7% closer to the 0.3% of observed real rate of interest on this country.

#### **BIBLIOGRAPHY**

- ANDRÉS, J., D. LÓPEZ-SALIDO, and E. NELSON (2003). Money and the Natural Rate of Interest, mimeo
- ANDREWS, D., and W. PLOBERGER (1994). "Optimal Tests When Nuisance Parameter is Present Only Under the Alternative", Econometrica, 62, pp. 1383-1414.
- BJORKSTEND, N., and O. KARAGEDIKLI (2003). Neutral interest rates revisited, Reserve Bank Bulletin of New Zealand, Vol. 66. n.º 3.
- BLINDER, AL. S. (1998). Central Banking in Theory and Practice, MIT Press, Cambridge.
- BOMFIM, A. (1997). "The Equilibrium Fed Funds Rate and the Indicator Properties of Term-Structure Spreads", Economic Inquiry, 35 (4), pp. 830-846.
- -- (2001). Measuring Equilibrium Real Interest Rates: What can we learn from indexed bonds?, Working Paper n.º 53, Board of Governors of the Federal Reserve System.
- CLARIDA, R., J. GALI, and M. GERTLER (2000). "Monetary Policy Rules and Macroeconomic Stability: Evidence and Some Theory", Quaterly Journal of Economics, 115, pp. 147-180.
- CLARK, P. (1987). "The Cyclical Component of U.S. Economic Activity", Quaterly Journal of Economics, 102, pp. 797-814.
- CRESPO-CUARESMA, J., E. GNAN, and D. RITZBERGER-GRUENWALD (2003). Searching for the natural Rate of Interest: A Euro-Area Perspective, Working Paper n.º 84, Oesterreichische Nationalbank.
- FRIEDMAN, M. (1968). "The role of Monetary Policy", American Economic Review, 58, pp. 1-17
- GIAMMARIOLI, N., and N. VALLA (2003). The natural rate of interest in the euro area, Working Paper n.º 233, European Central Bank .
- JUDD, J. P., and G. D. RUDEBUSCH (1998). "Taylor's Rule and the Fed: 1970-1997", Economic Review, n.º 3, pp. 3-22, Federal Reserve Bank of San Francisco.
- KAISER, R., and A. MARAVALL (2001). 'Measuring Business Cycles in Economic Time Series", Lecture Notes on Statistics, 154, Springer-Verlag.
- KIM, CH.-J., and C. J. MURRAY (2002). "Permanent and Transitory Components of Recessions", Empirical Economics, 27, pp. 163-183.
- KOZICKI, S., and P. A. TINSLEY (2001). "Term Structure Views of Monetary Policy Under Alternative Models of agent Expectations", Journal of Economic Dynamics & Control, 25, pp. 149-184.
- KUTTNER, K. (1994). "Estimating Potential Output as a Latent Variable", Journal of Business and Economic Statistics, n.º 12 (3), July, pp. 361-368.
- LARSEN, J. D. J., and J. MCKEOWN (2003). "The informational content of empirical measures of real interest rate and outputs gaps for the United Kingdom", in Monetary Policy in a changing environment, BIS Papers n.º 19, pp. 414-442.
- LAUBACH, T. and J. C. WILLIAMS. (2003) "Measuring the Natural rate of Interest", The Review of Economics and Statistics, 85 (4), November.
- LEVIN, A., V. WIELAND, and J. C. WILLIAMS (1999). "Robustness of Simple Monetary Policy Rules under Model Uncertainty" in John B. Taylor (ed.), Monetary Policy Rules, Chicago, University of Chicago Press. pp. 263-299.
- MANRIQUE, M., and J. M. MARQUES (2002). "Patrones históricos de la evolución del tipo de interés real", Boletín económico, julio-agosto, pp. 57-62, Banco de España.
- MCCONNELL, M., and G. PEREZ-QUIROS (2000). "Output Fluctuations in the United States: What has Changed since the Early 1980's", American Economic Review, 90 (5), pp. 1464-1476.
- NEISS, K. S., and E. NELSON (2003). "The Real Interest Gap as an Inflation Indicator", Macroeconomics Dynamics, 7, pp. 239-262.
- ORPHANIDES, A. (2003). "Monetary Policy evaluation with noisy information", Journal of Monetary Economics, 50, pp. 605-631.
- ORPHANIDES, A., and J. C. WILLIAMS (2002). "Robust Monetary Policy Rules with Unknown Natural Rates", Brookings Papers on Economic Activity, 2, pp. 63-145.
- ROTEMBERG, J., and M. WOODFORD (1997). "An Optimization-Based Econometric Framework for the Evaluation of Monetary Policy", NBER Macroeconomics Annual, 12, pp. 297-346.
- RUDEBUSCH, G. D., and L. E. O. SVENSSON (1999). "Policy Rules for Inflation Targeting" in J.B. Taylor (ed.), Monetary Policy Rules, University of Chicago Press, pp. 203-253.
- SILKOS, P. L., and L. F. SKOCZYLAS (2002). "Volatility Clustering in Real Interest Rates: International Evidence", Journal of Macroeconomics, Vol. 24, Issue 2, pp. 193-209.
- STOCK, J. (1994). "Unit Roots, Structural Breaks ans Trends", in R. Engle and D. McFadden (eds.), Handbook of Econometrics, Vol. 4, Amsterdam, Elsevier. pp. 2739-2841.
- STOCK, J., and M. WATSON (1998). "Median Unbiased Estimation of Coefficient Variance in a Time-Varying Parameter Model" Journal of the American Statistical Association, 93, pp. 349-358.
- -- (2003). "Has the Business Cycle Changed? Evidence and Explanations", 27TH Annual Economic Symposium on Public Policy Issues, FRB Kansas City, Jackson Hole, Wyoming, August 28-30.
- TAYLOR, J. B. (1993). "Discretion versus Policy Rules in Practice", Carnegie Rochester Conference on Public Policy, 39, pp. 195-214.
- WATSON, M. (1986). "Univariate Detrending Methods with Stochastic Trends" Journal of Monetary Economics, 18, pp. 49-75.
- WICKSELL, K. (1898). Interest and Prices, London, Macmillan, 1936. Traducción de la edición de 1898 por R.F. Kahn. WOODFORD, M. (2003). Interest and Prices: Foundations of a Theory of Monetary Policy, Princeton University Press

#### **ANNEX 1. ROBUSTNESS ANALYSIS**

The main disadvantage of estimating the natural rate of interest and growth potential using a methodology in which specific behaviour equations are not detailed is that the results may show high volatility depending on the different changes to the assumptions included in the estimate. In this respect, the foreseeable low volatility of the series to be estimated (the natural rate and growth potential) compared with the actual series (inflation and output) means that several optimal points may be found in the estimate. In particular, given the high number of parameters estimated and the small number of variables observed, likelihood functions with several critical points can be obtained, in which it is complicated to select those that are most suitable. In the estimates presented, only those specifications whose result provided values for the unobserved parameters that were reasonable in economic terms were considered. In addition, the initial values selected for the parameters for which information was not available beforehand were established so as to satisfy the cyclical profile of each economy. In this connection, regard was had to the business cycle recessions dated by the NBER, in the case of the United States, and by the ECRI (Economic Cycle Research Institute, which uses the same methodology as the NBER) in the case of Germany.

Nonetheless, in such estimates it is advisable to perform robustness exercises in order to assess the sensitivity of the estimates to those factors of greater uncertainty, such as the restrictions imposed on the variance of growth potential and of the natural rate of interest, or a specification of the model in which real interest rates correspond to ex-ante interest rates consistent with the model.

#### Sensitivity to restrictions in the variance of growth potential and the natural rate of interest

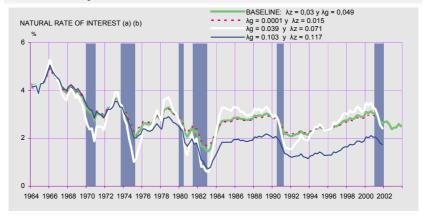
As the estimate includes restrictions on the variance of growth potential and of the natural rate of interest, which have been obtained on the basis of a prior estimate, it would seem appropriate to estimate to what extent the uncertainty of this prior estimate may affect the final results. To do this, the extreme values of a confidence interval for the restriction of the variance of growth potential,  $\lambda_g$ , obtained by means of a Montecarlo experiment, are used. In the case of the United States, the central estimate obtained by LW is also used. These extreme values are then used to estimate once more the restriction of the variance of the natural rate,  $\lambda_z$ , and the model is re-estimated with the new values of  $\lambda_q$  and  $\lambda_z$ .

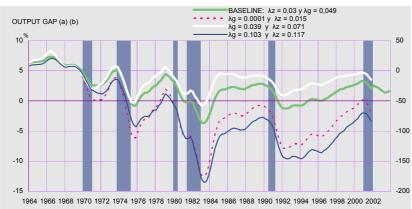
Charts 6 and 7 show the effect of different restrictions on the variance of the United States and Germany. The charts reveal how the introduction of very low variance has scant effects on the course of the natural interest rate in the United States and causes significant smoothing in the case of Germany. However, in the case of the output gap these low values of  $\lambda_g$  and  $\lambda_z$  give rise to a very high change in both countries<sup>13</sup>. Moreover, it is worth highlighting that although the course of the natural rate appears relatively unresponsive to how high the values of  $\lambda_g$  and  $\lambda_z$  are, its level, especially in the final segment depicted for the United States, and does change significantly on the basis of the restrictions imposed.

<sup>13.</sup> In the extreme case of not introducing the restriction, the results obtained prove rather unreasonable.

### UNITED STATES. ESTIMATES OF NATURAL RATE AND OF OUTPUT GAP. SENSITIVITY TO $\,\lambda g$ AND $\,\lambda z.$

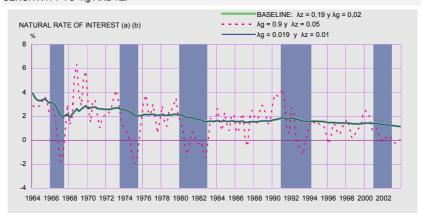
CHART 6

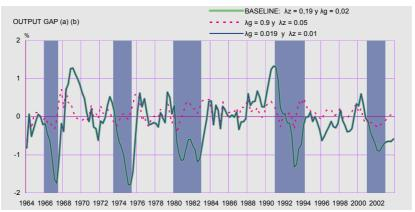




SOURCE: Author's calculations.

- a. The baseline estimate is AR(2).
- b. US recessions estimated by the National Bureau of Economic Research (NBER) are shaded.





SOURCE: Author's calculations.

- a. The baseline estimate is AR(2).
- b. German recessions estimated by the Economic Cycle Research Institute (ECRI) are shaded.

#### Sensitivity to the consideration of ex-ante rates

Observed real interest rates are proxied in the model by those based on observed inflation, i.e. ex-post real rates. However, the proposed model allows these to be replaced by ex-ante real interest rates consistent with the model. This resolves the inconsistency caused by using the general CPI to obtain the real rate and proxying inflation with a restricted CPI (see Footnote 10) and it overcomes a certain inconsistency of the model due to the use of ex-post real interest rates. In this reformulated model, observed real rates are replaced by the difference between the short-term rate in period t-1 and the inflation expectation for inflation period t, the latter determined on the basis of the expected value of Equation (6) at t-1. That is to say, the variable r<sub>t-1</sub>, which in the estimates was taken as exogenous, is replaced by:

$$\mathbf{r}_{t-1} = \mathbf{i}_{t-1} - \mathbf{E}_{t-1} \left[ \mathbf{\pi}_{t} \right]$$
 (9)

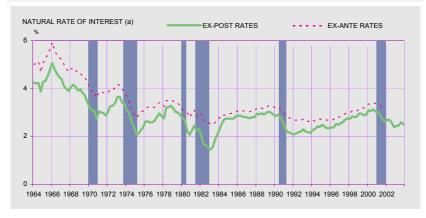
where

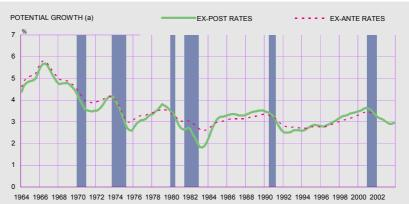
$$E_{t-1} \left[ \pi_t \right] = B_{\pi}(L) \pi_{t-1} + B_y(L) \tilde{y}_{t-1} + B_x(L) x_{t-1}$$
 (10)

Chart 8 shows that this formulation of the model yields very similar results, although in the first part of the sample the mid-1970s recession is not clearly identified. The behaviour of the natural rate of interest does not seem to be strongly affected by this modification, although, as occurred in the previous exercise, its level is slightly different. Chart 9 shows how this specification gives rise to higher volatility of the trend variables, although the main regularities discussed in this paper seem to hold.









SOURCE: Author's calculations.

a. US recessions estimated by the National Bureau of Economic Research (NBER) are shaded.

#### ANNEX 2. KALMAN FILTER ESTIMATION

To estimate the model by Kalman filter methodology, it must be rewritten in the form of state equations and observation equations:

$$y_t = A' x_t + H' h_t + w_t$$
 (11)

$$h_{t+1} = F' h_t + V_{t+1}$$
 (12)

Where  $h_t(rx1)$  denotes the unobservable variables,  $x_t(nx1)$  stands for the exogenous variables and the matrices A(nxn) and H(rxn) include the model parameters.

In the case at hand, after some algebra on the model presented in Section 3.2, the particular form taken by these matrices is as follows:

With the matrices of unobservable and observable variables given by:

	1	i	1 1
	Y*t		Yt-1
	Y*t-1		Yt-2
	Y*t-2		Rt-1
$h_t =$	Y*t Y*t-1 Y*t-2 r*t-1 r*t-2 Gt+1		Rt-2
	r*t-2		π t-1
	Gt+1	Xt =	π t-2
	Zt		
	Zt Gt ZT-1		π t-3 π t-4
	ZT-1		π t-5
			π t-6
			π t-6 π t-7
			π t-8 Xt-1
			Xt-1

The initial parameter values used for the United States were those of LW and those for Germany were the results of individual estimates of the equations by the least squares method. Different values of the autoregressive parameters of the unobservable term zt were tested until reasonable estimates of the output gap and of the natural rate of interest were obtained. In this respect, it should be noted that, although the estimation procedure allows numerous critical points, when only the economically reasonable ones that reproduce the recessions in the two economies are considered, the results are fairly stable. However, the Annex discusses in greater detail the selection process used and analyses the robustness of the results reported in the next section.

The estimates of the initial parameter values are highly sensitive. However, if account is taken only of those combinations that provide a cyclical profile of the economy conforming with the cycles established by other methodologies and a reasonable natural rate in terms of level and variation, the sensitivity of the results to various initial parameters is low.

#### **PUBLICACIONES DEL BANCO DE ESPAÑA**

#### WORKING PAPERS<sup>1</sup>

- 0216 ALICIA GARCÍA HERRERO, JAVIER SANTILLÁN, SONSOLES GALLEGO, LUCÍA CUADRO AND CARLOS EGEA: Latin American Financial Development in Perspective.
- O217 SONSOLES GALLEGO, ALICIA GARCÍA HERRERO AND JESÚS SAURINA: The Asian and European Banking Systems: The case of Spain in the Quest for Development and Stability.
- 0218 JOSÉ RAMÓN MARTÍNEZ RESANO Y LILIANA TOLEDO FALCÓN: Futuros sobre acciones: Demanda e implicaciones sobre los mercados de renta variable.
- 0219 JOSÉ MANUEL CAMPA AND JOSÉ M. GONZÁLEZ MÍNGUEZ: Differences in exchange Rate Pass-Through in the Euro Area.
- 0220 LUIS JULIÁN ÁLVAREZ GONZÁLEZ Y JAVIER JAREÑO MORAGO: ISIS, Un indicador sintético integral de los servicios de mercado.
- 0221 MARCO HOEBERICHTS: The Credibility of Central Bank Announcements.
- 0222 KLAUS DESMET: Asymmetric Shocks, Risk Sharing, and the Latter Mundell.
- 0223 JOSÉ MANUEL CAMPA AND IGNACIO HERNANDO: Value creation in European M&As.
- 0224 JUAN AYUSO HUERTAS, DANIEL PÉREZ CID AND JESÚS SAURINA SALAS: Are capital buffers pro-cyclical? Evidence from Spanish panel data.
- 0225 ANDREW BENITO: Does job insecurity affect household consumption?
- 0226 ANDREW BENITO: Financial pressure, monetary policy effects and inventory adjustment by UK and Spanish firms.
- 0227 ANDREW BENITO AND IGNACIO HERNANDO: Extricate: Financial Pressure and Firm Behaviour in Spain.
- 0228 ANA DEL RÍO, El endeudamiento de los hogares españoles.
- 0229 GABRIEL PÉREZ QUIRÓS AND JORGE SICILIA: Is the European Central Bank (and the United States Federal Reserve) predictable?
- 0301 JAVIER ANDRÉS, EVA ORTEGA AND JAVIER VALLÉS: Market structure and inflation differentials in the European Monetary Union.
- 0302 JORDI GALÍ, MARK GERTLER AND J. DAVID LÓPEZ-SALIDO: The euro area inefficiency gap.
- 0303 ANDREW BENITO, The incidence and persistence of dividend omissions by Spanish firms.
- 0304 JUAN AYUSO AND FERNANDO RESTOY: House prices and rents: an equilibrium asset pricing approach.
- 0305 EVA ORTEGA, Persistent inflation differentials in Europe.
- 0306 PEDRO PABLO ÁLVAREZ LOIS: Capacity utilization and monetary policy.
- 0307 JORGE MARTÍNEZ PAGÉS AND LUIS ÁNGEL MAZA: Analysis of house prices in Spain. (The Spanish original of this publication has the same number).
- 0308 CLAUDIO MICHELACCI AND DAVID LÓPEZ-SALIDO: Technology shocks and job flows.
- 0309 ENRIQUE ALBEROLA: Misalignment, liabilities dollarization and exchange rate adjustment in Latin America.
- 0310 ANDREW BENITO: The capital structure decisions of firms: is there a pecking order?
- 0311 FRANCISCO DE CASTRO: The macroeconomic effects of fiscal policy in Spain.
- 0312 ANDREW BENITO AND IGNACIO HERNANDO: Labour demand, flexible contracts and financial factors: new evidence from Spain.
- 0313 GABRIEL PÉREZ QUIRÓS AND HUGO RODRÍGUEZ MENDIZÁBAL: The daily market for funds in Europe: what has changed with the EMU?
- 0314 JAVIER ANDRÉS AND RAFAEL DOMÉNECH: Automatic stabilizers, fiscal rules and macroeconomic stability
- 0315 ALICIA GARCÍA HERRERO AND PEDRO DEL RÍO: Financial stability and the design of monetary policy.
- 0316 JUAN CARLOS BERGANZA, ROBERTO CHANG AND ALICIA GARCÍA HERRERO: Balance sheet effects and the country risk premium: an empirical investigation.
- 0317 ANTONIO DÍEZ DE LOS RÍOS AND ALICIA GARCÍA HERRERO: Contagion and portfolio shift in emerging countries' sovereign bonds.
- 0318 RAFAEL GÓMEZ AND PABLO HERNÁNDEZ DE COS: Demographic maturity and economic performance: the effect of demographic transitions on per capita GDP growth.
- 0319 IGNACIO HERNANDO AND CARMEN MARTÍNEZ-CARRASCAL: The impact of financial variables on firms' real decisions: evidence from Spanish firm-level data.

<sup>1.</sup> Previously published Working Papers are listed in the Banco de España publications calalogue.

- 0320 JORDI GALÍ, J. DAVID LÓPEZ-SALIDO AND JAVIER VALLÉS: Rule-of-thumb consumers and the design of interest rate rules.
- 0321 JORDI GALÍ, J. DAVID LÓPEZ-SALIDO AND JAVIER VALLÉS: Understanding the effects of government spending on consumption.
- 0322 ANA BUISÁN Y JUAN CARLOS CABALLERO: Análisis comparado de la demanda de exportación de manufacturas en los países de la UEM.
- 0401 ROBERTO BLANCO, SIMON BRENNAN AND IAN W. MARSH: An empirical analysis of the dynamic relationship between investment grade bonds and credit default swaps.
- 0402 ENRIQUE ALBEROLA AND LUIS MOLINA: What does really discipline fiscal policy in emerging markets? The role and dynamics of exchange rate regimes.
- 0403 PABLO BURRIEL-LLOMBART: An economic analysis of education externalities in the matching process of UK regions (1992-1999).
- 0404 FABIO CANOVA, MATTEO CICCARELLI AND EVA ORTEGA: Similarities and convergence in G-7 cycles.
- 0405 ENRIQUE ALBEROLA, HUMBERTO LÓPEZ AND LUIS SERVÉN: Tango with the gringo: the hard peg and real misalignment in Argentina.
- 0406 ANA BUISÁN, JUAN CARLOS CABALLERO Y NOE LIA JIMÉNEZ: Determinación de las exportaciones de manufacturas en los países de la UEM a partir de un modelo de oferta-demanda.
- 0407 VÍTOR GASPAR, GABRIEL PÉREZ QUIRÓS AND HUGO RODRÍGUEZ MENDIZÁBAL: Interest rate determination in the interbank market.
- 0408 MÁXIMO CAMACHO, GABRIEL PÉREZ-QUIRÓS AND LORENA SAIZ: Are European business cycles close enough to be just one?
- 0409 JAVIER ANDRÉS, J. DAVID LÓPEZ-SALIDO AND EDWARD NELSON: Tobin's imperfect assets substitution in optimizing general equilibrium.
- 0410 A. BUISÁN, J. C. CABALLERO, J. M. CAMPA Y N. JIMÉNEZ: La importancia de la histéresis en las exportaciones de manufacturas de los países de la UEM.
- 0411 ANDREW BENITO, FRANCISCO JAVIER DELGADO AND JORGE MARTÍNEZ PAGÉS: A synthetic indicator of financial pressure for Spanish firms.
- 0412 JAVIER DELGADO, IGNACIO HERNANDO AND MARÍA J. NIETO: Do European primarily Internet banks show scale and experience efficiencies?
- 0413 ÁNGEL ESTRADA, JOSÉ LUIS FERNÁNDEZ, ESTHER MORAL AND ANA V. REGIL: A quarterly macroeconometric model of the Spanish economy.
- 0414 GABRIEL JIMÉNEZ AND JESÚS SAURINA: Collateral, type of lender and relationship banking as determinants of credit risk.
- 0415 MIGUEL CASARES: On monetary policy rules for the euro area.
- 0416 MARTA MANRIQUE AND JOSÉ MANUEL MARQUÉS: An empirical approximation of the natural rate of interest and potential growth. (The Spanish original of this publication has the same number).



